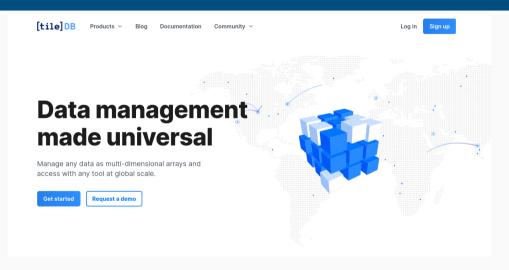


# WHO AM I?

Talk @ ChiRUG 2/30

## MY DAY JOB



Talk @ ChiRUG And we are hiring! 3/30

## MY OTHER JOBS

## (Adjunct) Clinical Professor, University of Illinois

teaching STAT447 'Data Science Programming Methods'

## Open Source Work

- Debian developer since 1995, currently maintaining about 185 packages
- R package author since 2003, author or maintainer of well over 60 CRAN packages
- R Foundation Board Member; JSS Associate Editor
- · Rocker Project co-founder: Docker for R, including official 'r-base' image

Talk @ ChiRUG 4/30

# STATUS QUO: CRAN AND BINARIES

Talk @ ChiRUG 5/30







#### **CRAN BINARIES ACROSS OPERATING SYSTEMS**

- Windows works pretty well for binaries (but building from source can be a pain having to first install Rtools, getting other source dependencies, lack of package manager so some flee for Conda ...)
  - macOS works pretty well for binaries from what one hears (modulo edge uses with OpenMP, or Fortran, or at times building from source, some use brew or Conda)
    - Linux Tower of Babel: some distros have some binary packages of some versions, but users do not always know, installation from sources works "for those who know", can be time confusing, various tricks (ccache, c2d4u, ...), some flee for Conda

Today's talk is about getting the Linux use case to the ease of the prior two

# R2U

## PRIOR WORK ON CRAN INTO DEBIAN / UBUNTU

- cran2deb v1 First fully automated conversion of CRAN packages into Debian binaries (via Perl) in early 2000s by Albrecht Gebhard; building on this David Vernazobres, Albrecht Gebhard, Stefan Moeller, Dirk Eddelbuettel had working system with a few thousand binaries (see useR! 2007 talk)
- cran2deb v2 Excellent GSoCode work by Charles Blundell with a full R rewrite, ~ 6k or 7k packages, I ran it for a ~ year til machine died (see useR! 2009 talk)
  - **debian-r** During his PhD studies, Don Armstrong did full CRAN and BioC builds til his machine died (2015 personal reference)
    - c2d4u Extending the cran2deb work, Michael Rutter with new approach using Launchpad, still active after 10+ years, now ~ 5k packages (useR! 2011 talk)
- **r-builders** R Consortium Grant for Michael Rutter, Don Armstrong, Gabor Csardi, Dirk Eddelbuettel: Grant received, later returned as no liftoff

## PRIOR WORK ON CRAN INTO DEBIAN / UBUNTU

#### Conclusions

- · Building all of CRAN from source is hard and a lot of work
- It can be done (c.f. Don Armstrong), and it is being done
  - · Iñaki Ucar for Fedora (leaning on Fedora build infra)
  - Detlef Steuer for OpenSUSE (leaning on OBS)
  - · Michael Rutter for Ubuntu, at least partially (leaning on Launchpad)
- It seems to work better if we can rely on systems that build packages
- · Question: How do we fill the gap of a complete Ubuntu (and/or Debian) solution?

Talk @ ChiRUG 12/30

## SOME BACKGROUND ASIDES

#### ASIDE: WHAT IS A .DEB PACKAGE?

From the *outside* via --status | -s:

Shows there is metadata.

Package name, version, dependencies, ...

Command above queries an *installed* package. For a given .deb file use dpkg -f \*.deb

```
dd@rob:~$ dpkg -s hello
Package: hello
Status: install ok installed
Priority: optional
Section: devel
Installed-Size: 108
Maintainer: Ubuntu Developers <ubuntu-devel-discuss@lists.ubuntu.com>
Architecture: amd64
Version: 2.10-2ubuntu4
Replaces: hello-debhelper (<< 2.9), hello-traditional
Depends: libc6 (>= 2.34)
Breaks: hello-debhelper (<< 2.9)
Conflicts: hello-traditional
Description: example package based on GNU hello
The GNU hello program produces a familiar, friendly greeting. It
allows non-programmers to use a classic computer science tool which
would otherwise be unavailable to them.
Seriously, though: this is an example of how to do a Debian package.
It is the Debian version of the GNU Project's `hello world' program
(which is itself an example for the GNU Project).
Homepage: http://www.gnu.org/software/hello/
Original-Maintainer: Santiago Vila <sanvila@debian.org>
edd@rob:~$
```

#### ASIDE: WHAT IS A .DEB PACKAGE?

From the *inside* via
--listfile | -L:

Binary, documentation, help

Organized in a tree relative to a common root

Command above queries an *installed* package. For a given .deb file use dpkg -c \*.deb

```
edd@rob:~$ dpkg -L hello
/usr
/usr/bin
/usr/bin/hello
/usr/share
/usr/share/doc
/usr/share/doc/hello
/usr/share/doc/hello/NEWS.qz
/usr/share/doc/hello/changelog.Debian.gz
/usr/share/doc/hello/copyright
/usr/share/info
/usr/share/info/hello.info.gz
/usr/share/man
/usr/share/man/man1
/usr/share/man/man1/hello.1.gz
edd@rob:~$
```

#### ASIDE: WHAT DOES R CMD INSTALL -BINARY CREATE

#### Command used is

R CMD INSTALL --binary .

```
d@rob:~/git/rcppnloptexample(master)$ R CMD INSTALL --build .
 installing to library '/usr/local/lib/R/site-library'
 installing *source* package 'RcppNLoptExample' ...
** using staged installation
** libs
ccache g++-11 -I"/usr/share/R/include" -DNDEBUG -I'/usr/local/lib/R/site-library/Rcpp/include' -I'/usr/l
ocal/lib/R/site-library/nloptr/include'
                                         -fpic -g -03 -Wall -pipe -pedantic -Wno-ignored-attributes
c RoppExports.cop -o RoppExports.o
ccache g++-11 -I"/usr/share/R/include" -DNDEBUG -I'/usr/local/lib/R/site-library/Rcpp/include' -I'/usr/l
ocal/lib/R/site-library/nloptr/include' -fpic -q -03 -Wall -pipe -pedantic -Wno-ignored-attributes
c nlopt.cpp -o nlopt.o
ccache g++-11 -Wl -S -shared -|/usr/lib/R/lib -Wl -Bsymbolic-functions -flto=auto -ffat-lto-objects -flto
=auto -Wl -z relro -o RoppNloptExample.so RoppExports.o plopt.o -L/usr/lib/R/lib -lR
installing to /usr/local/lib/R/site-library/00LOCK-rcppnloptexample/00new/RcppNLoptExample/libs
** inst
** byte-compile and prepare package for lazy loading
** help
*** installing help indices
** building package indices
** testing if installed package can be loaded from temporary location
** checking absolute paths in shared objects and dynamic libraries
** testing if installed package can be loaded from final location
** testing if installed package keeps a record of temporary installation path
* creating tarball
packaged installation of 'RoppNLoptExample' as 'RoppNLoptExample 0.0.1 R x86 64-pc-linux-gpu.tar.gz'
 DONE (RcppNLoptExample)
 dd@rob:~/git/rcppnloptexample(master)$
```

Talk @ ChiRUG 16/30

#### ASIDE: WHAT DOES R CMD INSTALL -BINARY CREATE

Inside is another 'tree' of files, including a shared library, in a tarball.

But no metadata whatsoever!

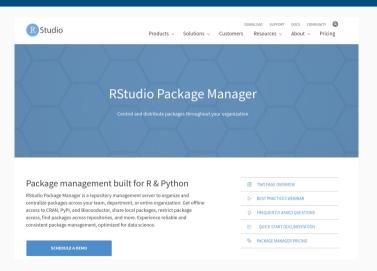
```
d@rob:~/git/rcppnloptexample(master)$ tar tvfz RcppNLoptExample_0.0.1_R_x86_64-pc-linux-qnu.tar.qz
-rw-rw-r-- edd/staff
                          1034 2022-08-14 16:53 RoppNLoptExample/DESCRIPTION
-rw-rw-r-- edd/staff
                            89 2022-08-14 16:53 RcppNLoptExample/INDEX
                            0 2022-08-14 16:53 RcppNLoptExample/Meta/
drwxrwxr-x edd/staff
                           280 2022-08-14 16:53 RcppNLoptExample/Meta/Rd.rds
-rw-rw-r-- edd/staff
-rw-rw-r-- edd/staff
                           122 2022-08-14 16:53 RoppNLoptExample/Meta/features.rds
-rw-rw-r-- edd/staff
                           289 2022-08-14 16:53 RcppNLoptExample/Meta/hsearch.rds
-rw-rw-r-- edd/staff
                           143 2022-08-14 16:53 RcppNLoptExample/Meta/links.rds
                           333 2022-08-14 16:53 RcppNLoptExample/Meta/nsInfo.rds
rw-rw-r-- edd/staff
                          994 2022-08-14 16:53 RoppNLoptExample/Meta/package.rds
-rw-rw-r-- edd/staff
                           134 2022-08-14 16:53 ReppNLoptExample/NAMESPACE
-rw-rw-r-- edd/staff
-rw-rw-r-- edd/staff
                           385 2022-08-14 16:53 RcppNLoptExample/NEWS.Rd
                            0 2022-08-14 16:53 RcppNLoptExample/R/
drwxrwxr-x edd/staff
                          1058 2022-08-14 16:53 RcppNLoptExample/R/RcppNLoptExample
-rw-rw-r-- edd/staff
                          1372 2022-08-14 16:53 RcppNLoptExample/R/RcppNLoptExample.rdb
-rw-rw-r-- edd/staff
                          264 2022-08-14 16:53 RcppNLoptExample/R/RcppNLoptExample.rdx
-rw-rw-r-- edd/staff
drwxrwxr-x edd/staff
                            0 2022-08-14 16:53 RcppNLoptExample/help/
                            46 2022-08-14 16:53 RcppNLoptExample/help/AnIndex
-rw-rw-r-- edd/staff
                          1442 2022-08-14 16:53 RcppNLoptExample/help/RcppNLoptExample.rdb
-rw-rw-r-- edd/staff
                          171 2022-08-14 16:53 RcppNLoptExample/help/RcppNLoptExample.rdx
-rw-rw-r-- edd/staff
                           108 2022-08-14 16:53 RcppNLoptExample/help/aliases.rds
-rw-rw-r-- edd/staff
                          135 2022-08-14 16:53 RcppNLoptExample/help/paths.rds
                            0 2022-08-14 16:53 RcppNLoptExample/html/
drwxrwxr-x edd/staff
                          1182 2022-08-14 16:53 RcppNLoptExample/html/00Index.html
-rw-rw-r-- edd/staff
                         1735 2022-08-14 16:53 RcppNLoptExample/html/R.css
                            0 2022-08-14 16:53 RcppNLoptExample/libs/
drwxrwxr-x edd/staff
-rwxrwxr-x edd/staff
                        93784 2022-08-14 16:53 RcppNLoptExample/libs/RcppNLoptExample.so
```

Talk @ ChiRUG 17/30

# RSPM (RSTUDIO PACKAGE MANAGER)

Talk @ ChiRUG 18/30

#### **RSPM**



## RSPM Example (on my OS + R Version)

```
d@rob:~$ wget -q https://packagemanager.rstudio.com/cran/__linux__/jammy/latest/src/contrib/RcppNLoptExa
mple_0.0.1.tar.gz?r_version=4.2 -0 RcppNLoptExample_0.0.1.tar.gz
 dd@rob:~$ tar tyzf RcppNLoptExample 0.0.1.tar.gz
-rw-rw-r-- builder/builder 973 2022-07-12 12:57 RcppNLoptExample/DESCRIPTION
-rw-rw-r-- builder/builder 76 2022-07-12 12:57 RcppNLoptExample/INDEX
drwxrwxr-x builder/builder 0 2022-07-12 12:57 RcppNLoptExample/Meta/
-rw-rw-r-- builder/builder 278 2022-07-12 12:57 RcppNLoptExample/Meta/Rd.rds
-rw-rw-r-- builder/builder 121 2022-07-12 12:57 RcppNLoptExample/Meta/features.rds
-rw-rw-r-- builder/builder 288 2022-07-12 12:57 RcppNLoptExample/Meta/hsearch.rds
-rw-rw-r-- builder/builder 142 2022-07-12 12:57 RcppNLoptExample/Meta/links.rds
-rw-rw-r-- builder/builder 333 2022-07-12 12:57 RcppNLoptExample/Meta/nsInfo.rds
-rw-rw-r-- builder/builder 1012 2022-07-12 12:57 RcppNLoptExample/Meta/package.rds
-rw-rw-r-- builder/builder 134 2022-07-12 12:57 RcppNLoptExample/NAMESPACE
-rw-rw-r-- builder/builder 385 2022-07-12 12:57 RcppNLoptExample/NEWS.Rd
drwxrwxr-x builder/builder 0 2022-07-12 12:57 RcppNLoptExample/R/
-rw-rw-r-- builder/builder 1058 2022-07-12 12:57 RcppNLoptExample/R/RcppNLoptExample
-rw-rw-r-- builder/builder 1366 2022-07-12 12:57 RcppNLoptExample/R/RcppNLoptExample.rdb
-rw-rw-r-- builder/builder 262 2022-07-12 12:57 RcppNLoptExample/R/RcppNLoptExample.rdx
drwxrwxr-x builder/builder 0 2022-07-12 12:57 RcppNLoptExample/help/
-rw-rw-r-- builder/builder 46 2022-07-12 12:57 RcppNLoptExample/help/AnIndex
-rw-rw-r-- builder/builder 1484 2022-07-12 12:57 RcppNLoptExample/help/RcppNLoptExample.rdb
-rw-rw-r-- builder/builder 171 2022-07-12 12:57 RcppNLoptExample/help/RcppNLoptExample.rdx
-rw-rw-r-- builder/builder 107 2022-07-12 12:57 RcppNLoptExample/help/aliases.rds
-rw-rw-r-- builder/builder 156 2022-07-12 12:57 RcppNLoptExample/help/paths.rds
drwxrwxr-x builder/builder 0 2022-07-12 12:57 RcppNLoptExample/html/
-rw-rw-r-- builder/builder 1174 2022-07-12 12:57 RcppNLoptExample/html/00Index.html
-rw-rw-r-- builder/builder 1735 2022-07-12 12:57 RcppNLoptExample/html/R.css
drwxrwxr-x builder/builder 0 2022-07-12 12:57 RcppNLoptExample/libs/
rwxrwxr-x builder/builder 1006520 2022-07-12 12:57 RcppNLoptExample/libs/RcppNLoptExample.so-
```

We can download a tar.gz

No metadata whatsoever!

So this like R CMD

INSTALL --binary!!

Talk @ ChiRUG 20/30

#### **ABOUT RSPM**

## Positive Aspects

- · Windows + macOS + various Linux distros, also multiple R versions, even Python
- 'just the binary' what R CMD INSTALL --binary creates

## **Less Positive Aspects**

- · no (real, automatic, full) system dependencies
- no system management integration (on OSs that have it)
- · some packages are source and still need building
- no Debian, no arm64

#### Overall

· not bad at all, some warts (for Linux users) notwithstanding

Talk @ ChiRUG 21/30

#### THE KEY INSIGHT BEHIND R2U

## What makes it sing

- use build artifacts which RSPM gives us as input in Debian build step
- · use Debian package tools for *proper* integration (given parameterization)
- · "cheaply, quickly, reliably" create packages with full system dependencies
- · including from source where needed using the standard full-build way

#### Enter r2u

- operational and up since May
- currently serving about over 5k binaries/day

Talk @ ChiRUG 22/30

## **DEMO**

Talk @ ChiRUG 23/30

# **SUMMARY**

Talk @ ChiRUG 24/30

#### **R2U FEATURES**

## Binary CRAN Packages Rock

- · Now you can rock them whereever Ubuntu runs
- · Your server, and if so inclined, your desktop / laptop
- · Your cloud instance at AWS, GCS, Azure, ...
- Your continuous integration integration action runner
- · You name it: Linux and Ubuntu are fairly universal
- r2u gives you all of CRAN at an instant with full dependency resolution

Talk @ ChiRUG 25/30

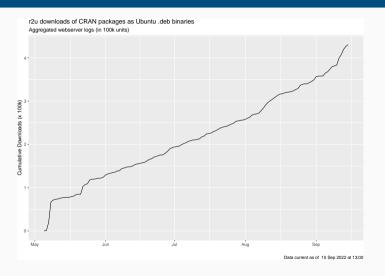
#### R2U FEATURES

## An Optional Extra Cherry on Top

- The **bspm** package by Iñaki is an extra cherry on top
- It trace()s the install.packages() function
- And connects it to apt with proper 'translation'
- · So install.packages("ggplot2") becomes ...
- · ... sudo apt install r-cran-ggplot2
- · Very convenient here as we do not have to explain apt naming
- But r2u (as a repository) works with or without it

Talk @ ChiRUG 26/30

## R2U USE



Talk @ ChiRUG 27/30

# **BUT WAIT**

Talk @ ChiRUG 28/30

#### THERE IS MORE

## Announcing a Mirror

- Thrilled to share that r2u.stat.illinois.edu will now serve you!
- · Use https://r2u.stat.illinois.edu/ubuntu in the apt entry
- · At Internet2 speeds and 'big campus' network reliability
- · Big thanks to the Statistics department for hosting
- · and to Rami Dass, Principal Infrastructure Engineer, ATLAS, for the setup

Talk @ ChiRUG 29/30

#### THAT'S IT!

#### Thanks to

- · R (package) authors for creating something wonderful in the commons
- The CRAN team for all they do making it *reliably* accessible
- · Albrecht, David, Stefan, Charles, Don, Michael, ... for all the earlier work
- RSudio (soon posit) for RSPM, and Iñaki for BSPM
- · Statistics at the U of Illinois Urbana-Champaign for hosting r2u
- · Rami Dass for invaluable and patient help in making that happen
- Pixabay for providing the 'free use / no attribution needed' images
- My GitHub sponsors for all the coffee money

Talk @ ChiRUG 30/30